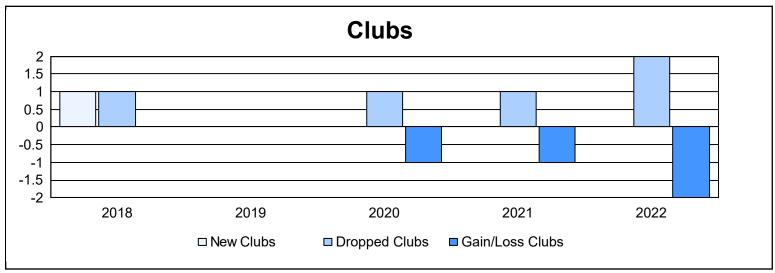
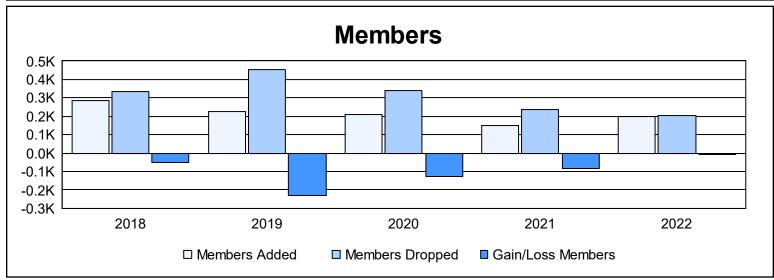
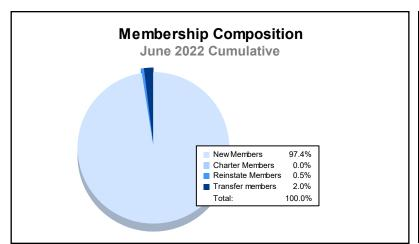
District 333 A

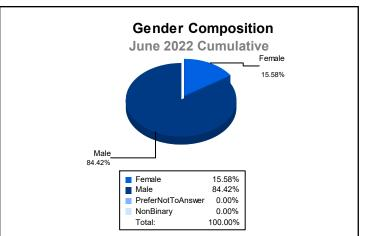
As of June 2022 Cumulative

Year	New Clubs	Dropped Clubs	Gain/ Loss Clubs	New Members	Charter Members	Reinstate Members	Transfer Members	Total Member Added	Total Members Dropped	Gain/ Loss Members
2017-2018	1	1	0	254	29	2	2	287	336	-49
2018-2019	0	0	0	224	0	2	1	227	455	-228
2019-2020	0	1	-1	207	0	3	2	212	341	-129
2020-2021	0	1	-1	149	0	1	2	152	238	-86
2021-2022	0	2	-2	191	0	1	4	196	205	-9
Average	0	1	-1	205	6	2	2	215	315	-100









MBR0065 Page 2 of 2 6/8/2023 7:56:46AM